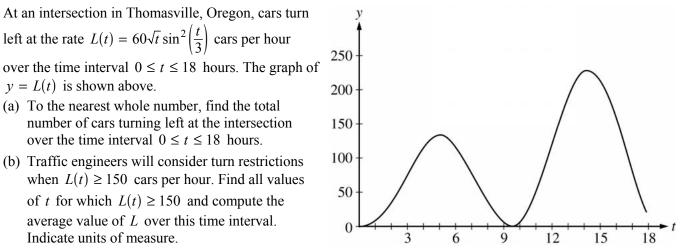
AP[®] CALCULUS BC 2006 SCORING GUIDELINES

Question 2



(c) Traffic engineers will install a signal if there is any two-hour time interval during which the product of the total number of cars turning left and the total number of oncoming cars traveling straight through the intersection is greater than 200,000. In every two-hour time interval, 500 oncoming cars travel straight through the intersection. Does this intersection require a traffic signal? Explain the reasoning that leads to your conclusion.

(a)
$$\int_{0}^{18} L(t) dt \approx 1658 \text{ cars}$$
(b)
$$L(t) = 150 \text{ when } t = 12.42831, 16.12166$$

$$Let R = 12.42831 \text{ and } S = 16.12166$$

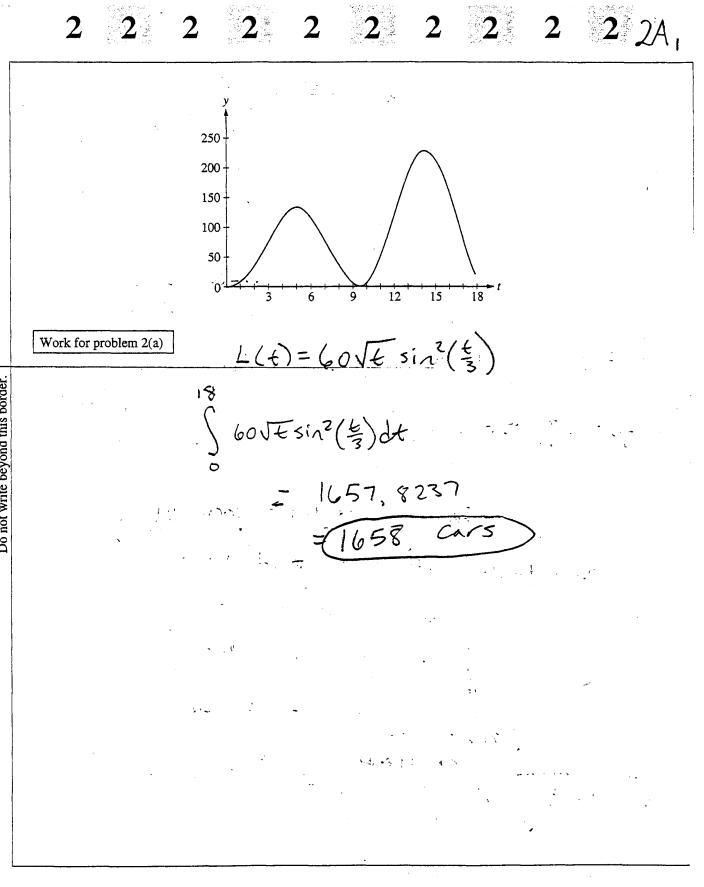
$$L(t) \ge 150 \text{ for } t \text{ in the interval } [R, S]$$

$$\frac{1}{S-R} \int_{R}^{S} L(t) dt = 199.426 \text{ cars per hour}$$
(c) For the product to exceed 200,000, the number of cars turning left in a two-hour interval must be greater than 400.
$$\int_{13}^{15} L(t) dt = 431.931 > 400$$
(A) CR
The number of cars turning left will be greater than 400 on a two-hour interval if $L(t) \ge 200$ on that interval.
$$L(t) \ge 200 \text{ on any two-hour subinterval of} [13.25304, 15.32386].$$
Yes, a traffic signal is required.
$$2 : \begin{cases} 1 : \text{ setup } \\ 1 : \text{ answer } \end{cases}$$

$$2 : \begin{cases} 1 : \text{ considers 400 cars } \\ 1 : \text{ considers 400 cars } \\ 1 : \text{ value of } \int_{h}^{h+2} L(t) dt \\ 1 : \text{ answer and explanation} \end{cases}$$

© 2006 The College Board. All rights reserved.

Visit apcentral.collegeboard.com (for AP professionals) and www.collegeboard.com/apstudents (for AP students and parents).



Continue problem 2 on page 7.

-6-

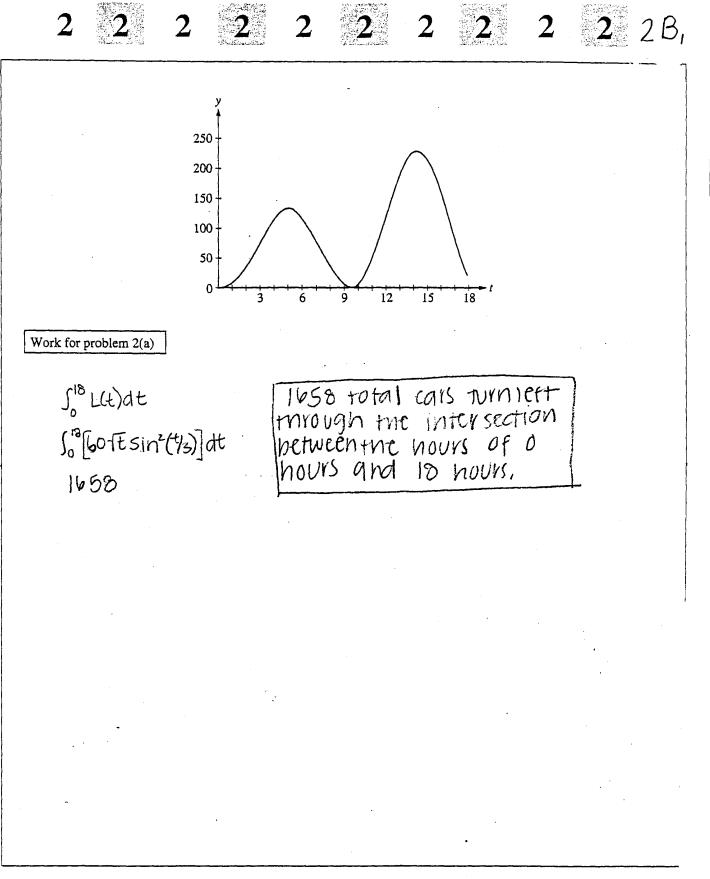
© 2006 The College Board. All rights reserved. Visit apcentral.collegeboard.com (for AP professionals) and www.collegeboard.com/apstudents (for students and parents).

Do not write beyond this border.

2 2 2 **2 2** $2A_2$ 2 LED= 150 = 60VE sin 2(=) Work for problem 2(b) 60/Fsin2 = - 150 = 0 = 12, 42831 or 16, 121657 16.121657 16:121657-12,42831 605Esin = dt $\int L(t) =$ 12-42831 3.693347 736.54986 - 199.426165 Do not write beyond this border Do not write beyond this border) (199.426 cars/hr 12.428 St 516.121657 Cars turning left & Encoming Cars going straight Work for problem 2(c) (Cars turning left) 500 = 200,000 $\int_{14}^{16} L(t) = \int_{14}^{16} 60\sqrt{t} \sin^{2}(\frac{t}{3}) dt = 412.26$ Yes, there will need to be a signal because between the internal t=14 and t=16, 412 cars turn left. When you multiply that by 500, it exceed and exceeds , 200,000 if GO ON TO THE NEXT PAGE. -7-

© 2006 The College Board. All rights reserved.

Visit apcentral.collegeboard.com (for AP professionals) and www.collegeboard.com/apstudents (for students and parents).

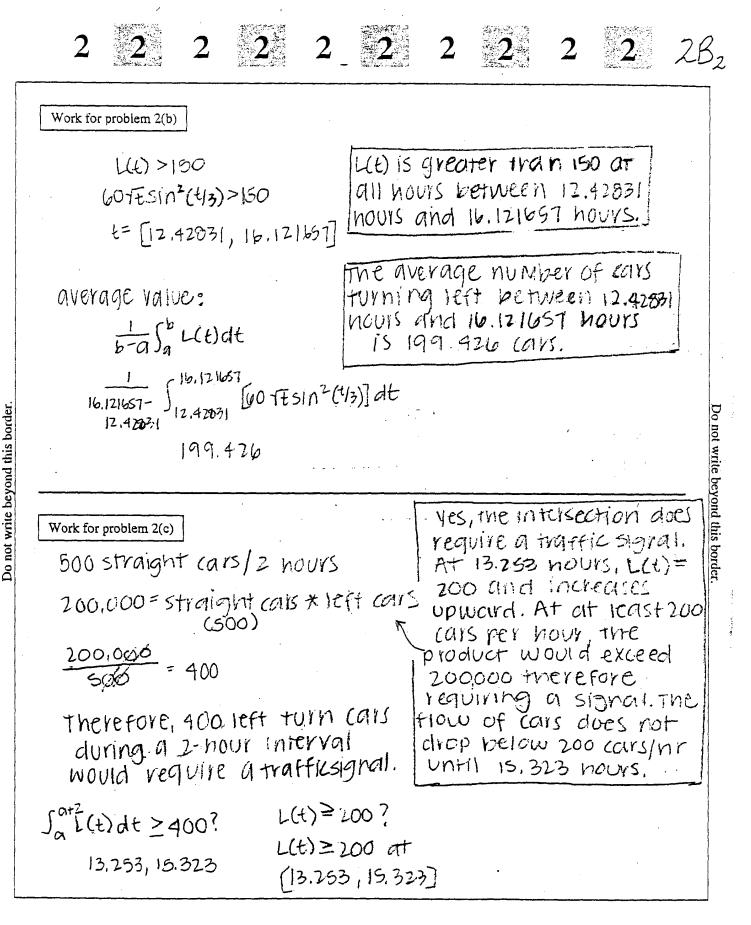


Continue problem 2 on page 7.

-6-

© 2006 The College Board. All rights reserved. Visit apcentral.collegeboard.com (for AP professionals) and www.collegeboard.com/apstudents (for students and parents).

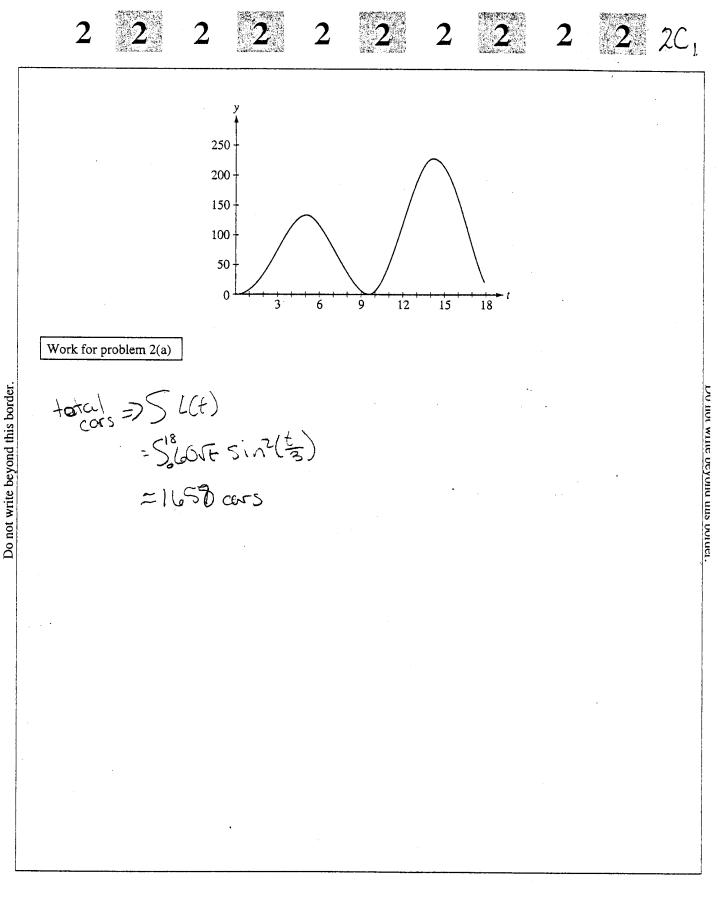
Do not write beyond this border.



GO ON TO THE NEXT PAGE.

© 2006 The College Board. All rights reserved.

Visit apcentral.collegeboard.com (for AP professionals) and www.collegeboard.com/apstudents (for students and parents).



Continue problem 2 on page 7.

الاستعرف فارتداه

-6-

© 2006 The College Board. All rights reserved. Visit apcentral.collegeboard.com (for AP professionals) and www.collegeboard.com/apstudents (for students and parents).

GO ON TO THE NEXT PAGE.

-7-

AP[®] CALCULUS BC 2006 SCORING COMMENTARY

Question 2

Overview

This problem gave students a function that modeled the rate, in cars per hour, at which cars turn left at a given intersection. In part (a) students had to use the definite integral to find the total number of cars that turned left in a given time period. In part (b) students had to use their graphing calculators to find the time interval during which the rate equaled or exceeded 150 cars per hour and then compute the average value of the rate over this time interval. Part (c) described a condition that would require the installation of a traffic signal at an intersection and asked students to decide if a signal was necessary at this particular intersection. Students could do this in several ways. For example, students could recognize that a signal would be required if the number of cars that turn left over a two-hour time interval exceeds 400 cars and then find an appropriate interval. Or students might recognize that a signal would be required if the average value of the rate at which cars turn left over any two-hour time interval exceeds 200 cars per hour. Since the rate itself exceeds 200 cars per hour during the interval 13.253 < *t* < 15.324, the average value of the rate will also exceed 200 cars per hour during this time interval of length greater than two hours, and thus a signal would be required.

Sample: 2A Score: 9

The student earned all 9 points. In part (c) all 4 points were earned for a correct argument based on the value of the integral of L(t) over a two-hour period.

Sample: 2B Score: 6

The student earned 6 points: 2 points in part (a), 2 points in part (b), and 2 points in part (c). In part (a) the student provides the correct definite integral and its correct evaluation to the nearest whole number, which earned both points. In part (b) the student determines the correct interval, which earned the first point, and provides the correct average value setup to earn the second point. The third point was not earned because the units given for the computed average value are not correct. In part (c) the student earned the first point for observing that 400 left turns in a two-hour interval are needed. The second point was earned for correctly identifying the interval on which $L(t) \ge 200$. The student never compares the length of the given interval to 2 and thus did not earn the third point. The student was not eligible for the fourth point.

Sample: 2C Score: 4

The student earned 4 points: 2 points in part (a), 1 point in part (b), and 1 point in part (c). In part (a) the student provides the correct definite integral and its correct evaluation to the nearest whole number, which earned both points. In part (b) the upper limit for the student's interval is not correct in the third decimal place, so the first point was not earned. The second point was earned for the average value setup since the student provides the correct value for the given integral, divided by the length of the interval. The third point was not earned because the student rounds the answer to the first decimal place instead of the required three. In part (c) the first point was earned for the observation that the product of the total number of cars turning left and 500 needs to be greater than 200,000. The student does not consider a two-hour interval, so no further points were earned.